

Mitch Butier
Chairman and Chief Executive Officer

BofA Securities 2023 Global Agriculture & Materials Conference March 2, 2023

Forward-Looking Statements

Certain statements contained in this document are "forward-looking statements" intended to qualify for the safe harbor from liability established by the Private Securities Litigation Reform Act of 1995. These forward-looking statements, and financial or other business targets, are subject to certain risks and uncertainties. We believe that the most significant risk factors that could affect our financial performance in the near term include: (i) the impacts to underlying demand for our products from global economic conditions, political uncertainty, and changes in environmental standards and governmental regulations, including as a result of COVID-19; (ii) the cost and availability of raw materials; (iii) competitors' actions, including pricing, expansion in key markets, and product offerings; (iv) the degree to which higher costs can be offset with productivity measures and/or passed on to customers through price increases, without a significant loss of volume; (v) foreign currency fluctuations; and (vi) the execution and integration of acquisitions.

Actual results and trends may differ materially from historical or anticipated results depending on a variety of factors, including but are not limited to, risks and uncertainties relating to the following:

- International Operations worldwide and local economic and market conditions; changes in political conditions, including those related to China and those related to the Russian invasion of Ukraine; and fluctuations in foreign currency exchange rates and other risks associated with foreign operations, including in emerging markets
- Our Business fluctuations in demand affecting sales to customers; fluctuations in the cost and availability of raw materials and energy; changes in our markets due to competitive conditions, technological developments, environmental standards, laws and regulations, and customer preferences; the impact of competitive products and pricing; execution and integration of acquisitions; selling prices; customer and supplier concentrations or consolidations; financial condition of distributors; outsourced manufacturers; product and service quality; timely development and market acceptance of new products, including sustainable or sustainably-sourced products; investment in development activities and new production facilities; successful implementation of new manufacturing technologies and installation of manufacturing equipment; our ability to achieve and sustain targeted cost reductions; collection of receivables from customers; our environmental, social and governance practices; and impacts from COVID-19
- Income Taxes fluctuations in tax rates; changes in tax laws and regulations, and uncertainties associated with interpretations of such laws and regulations; retention of tax incentives; outcome of tax audits; and the realization of deferred tax assets
- Information Technology disruptions in information technology systems or data security breaches, including cyber-attacks or other intrusions to network security; and successful installation of new or upgraded information technology systems
- Human Capital recruitment and retention of employees and collective labor arrangements
- Our Indebtedness credit risks; our ability to obtain adequate financing arrangements and maintain access to capital; fluctuations in interest rates; volatility of financial markets; and compliance with our debt covenants
- Ownership of Our Stock potential significant variability of our stock price and amounts of future dividends and share repurchases
- Legal and Regulatory Matters protection and infringement of intellectual property; impact of legal and regulatory proceedings, including with respect to environmental, anti-corruption, health and safety, and trade compliance
- Other Financial Matters fluctuations in pension costs and goodwill impairment

For a more detailed discussion of these factors, see "Risk Factors" and "Management's Discussion and Analysis of Financial Condition and Results of Operations" in our 2023 Form 10-K, filed with the Securities and Exchange Commission on February 22, 2023.

The forward-looking statements included in this document are made only as of the date of this document, and we undertake no obligation to update these statements to reflect subsequent events or circumstances, other than as may be required by law.

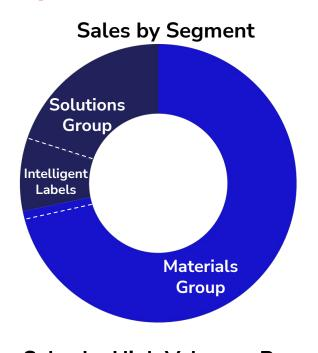
Use of Non-GAAP Financial Measures

This presentation contains certain non-GAAP financial measures as defined by SEC rules. We report our financial results in conformity with accounting principles generally accepted in the United States of America, or GAAP, and also communicate with investors using certain non-GAAP financial measures. These non-GAAP financial measures are not in accordance with, nor are they a substitute for or superior to, the comparable GAAP financial measures. These non-GAAP financial measures are intended to supplement the presentation of our financial results prepared in accordance with GAAP. Based on feedback from investors and financial analysts, we believe that the supplemental non-GAAP financial measures we provide are useful to their assessments of our performance and operating trends, as well as liquidity. In accordance with Regulations G and S-K, reconciliations of non-GAAP financial measures from the most directly comparable GAAP financial measures, including limitations associated with these non-GAAP financial measures, are provided in the appendix to this document and/or financial schedules accompanying the earnings news release for the quarter (see Attachments A-4 through A-10 to news release dated February 2, 2023).



Avery Dennison: leader in diverse and growing markets



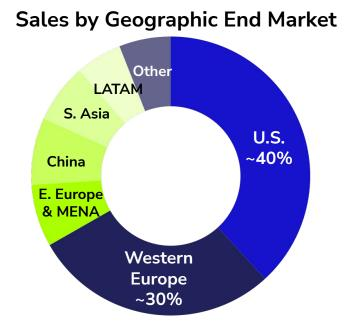


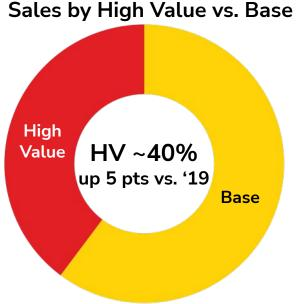
Staples Food Durable

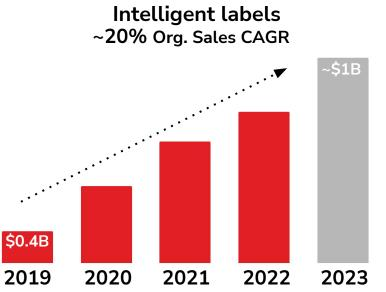
HPC Staples ~80% Apparel

Oth. Non-Durable Logistics Staple

Healthcare

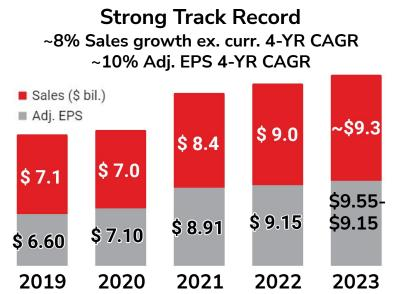






Discretionary

Staples ~20%



Appendix

Reconciliation of GAAP to Non-GAAP Financial Measures

Use of Non-GAAP Financial Measures

This presentation contains certain non-GAAP financial measures as defined by SEC rules. We report our financial results in conformity with accounting principles generally accepted in the United States of America, or GAAP, and also communicate with investors using certain non-GAAP financial measures. These non-GAAP financial measures are not in accordance with, nor are they a substitute for or superior to, the comparable GAAP financial measures. These non-GAAP financial measures are intended to supplement the presentation of our financial results prepared in accordance with GAAP. Based on feedback from investors and financial analysts, we believe that the supplemental non-GAAP financial measures we provide are useful to their assessments of our performance and operating trends, as well as liquidity.

Our non-GAAP financial measures exclude the impact of certain events, activities or strategic decisions. The accounting effects of these events, activities or decisions, which are included in the GAAP financial measures, may make it more difficult to assess our underlying performance in a single period. By excluding the accounting effects, positive or negative, of certain items (e.g., restructuring charges, outcomes of certain legal proceedings, certain effects of strategic transactions and related costs, losses from debt extinguishments, gains or losses from curtailment or settlement of pension obligations, gains or losses on sales of certain assets, gains or losses on venture investments and other items), we believe that we are providing meaningful supplemental information that facilitates an understanding of our core operating results and liquidity measures. While some of the items we exclude from GAAP financial measures recur, they tend to be disparate in amount, frequency or timing.

We use these non-GAAP financial measures internally to evaluate trends in our underlying performance, as well as to facilitate comparison to the results of competitors for quarters and year-to-date periods, as applicable. We use the non-GAAP financial measures described below in this presentation.

- Sales change ex. currency refers to the increase or decrease in net sales, excluding the estimated impact of foreign currency translation and the reclassification of sales between segments, and, where applicable, an extra week in our fiscal year and the calendar shift resulting from the extra week in the prior fiscal year, and currency adjustment for transitional reporting of highly inflationary economies. The estimated impact of foreign currency translation is calculated on a constant currency basis, with prior period results translated at current period average exchange rates to exclude the effect of currency fluctuations.
- Organic sales change refers to sales change ex. currency, excluding the estimated impact of acquisitions and product line divestitures.

We believe that sales change ex. currency and organic sales change assist investors in evaluating the sales change from the ongoing activities of our businesses and enhance their ability to evaluate our results from period to period.

We believe that the following measures assist investors in understanding our core operating trends and comparing our results with those of our competitors.

- Adjusted net income per common share, assuming dilution (adjusted EPS) refers to adjusted net income divided by the weighted average number of common shares outstanding, assuming dilution. Adjusted net income is income before taxes, tax-effected at the adjusted tax rate, and adjusted for tax-effected restructuring charges and other items.
- Adjusted EPS ex. currency refers to the change in adjusted net income per common share, assuming dilution, on a constant currency basis. The estimated impact of foreign currency translation is calculated on a constant currency basis, with prior period results translated at current period average exchange rates to exclude the effect of currency fluctuations.



Sales Change Ex. Currency and Organic Sales Change — Avery Dennison

(\$ in millions)	2019 2020		2021	2022		
Net sales	\$7,070.1	\$6,971.5	\$8,408.3	\$9,039.3		
Reported net sales change	(1.2%)	(1.4%)	20.6%	7.5%		
Foreign currency translation	3.3%	0.9%	(3.4%)	5.6%		
Extra week impact		(1.3%)	1.4%			
Sales change ex. currency(1)	2.0%	(1.7%)	18.6%	13.1%		
Acquisitions/Divestitures		(1.7%)	(3.1%)	(3.6%)		
Organic sales change ⁽¹⁾	2.0%	(3.4%)	15.6%	9.5%		

⁽¹⁾ Totals may not sum due to rounding



Adjusted EPS

		2019		2020		2021		2022	
As reported net income per common share, assuming dilution	\$	3.57	\$	6.61	\$	8.83	\$	9.21	
Non-GAAP adjustments per common share, net of tax:									
Restructuring charges and other items ⁽¹⁾	\$	0.47	\$	0.48	\$	0.05	\$	(0.06)	
Pension plan settlements and related charges	\$	3.12	\$	0.01	\$	0.03			
Tax benefit from discrete foreign tax structuring and planning transactions	\$	(0.56)							
Adjusted net income per common share, assuming dilution (non-GAAP)	\$	6.60	\$	7.10	\$	8.91	\$	9.15	

The adjusted tax rate was 24.7%, 25%, 24.1%, and 24.6% for 2022, 2021, 2020, and 2019, respectively.



⁽¹⁾ Includes restructuring and related charges, transaction and related costs, gain/loss on venture investments, gain/loss on sale of assets, gain on sale of product line, outcomes of legal proceedings, and other items.



© 2022 Avery Dennison Corporation. All rights reserved. Avery Dennison and all other Avery Dennison brands, product names and codes are trademarks of Avery Dennison Corporation. All other brands or product names are trademarks of their respective owners. Fortune 500[®] is a trademark of Time, Inc. Branding and other information on any samples depicted is fictitious. Any resemblance to actual names is purely coincidental.